



The copyright in this drawing is vested in Sheppard Robson and no license or assignment of any kind has been, or is, granted to any third party whether by provision of copies or originals or otherwise unless agreed in writing. DO NOT SCALE FROM THIS DRAWING

The contractor shall check and verify all dimensions on site and report any discrepancies in writing to Sheppard Robson before proceeding work

FOR ELECTRONIC DATA ISSUE Electronic Data / drawings are issued as "read only" and should not be interrogated for measurement. All dimensions and levels should read, only from those values stated in text on the drawing.

P01 19/07/21 Issued for Pre Application Consultation C01 01/09/21 Issued for Planning

(Welsh Educational Partnership Company)



SHEPPARD ROBSON

27th Floor City Tower Piccadilly Plaza Manchester M1 4BT T: +44 (0)161 233 8900 E: enquiries@sheppardrobson.com

SCALE@A0 DATE ORIGINATOR CHECKED AUTHORISED

FL0101 - SRA-ZZ-00- DR - A - 02100 C01

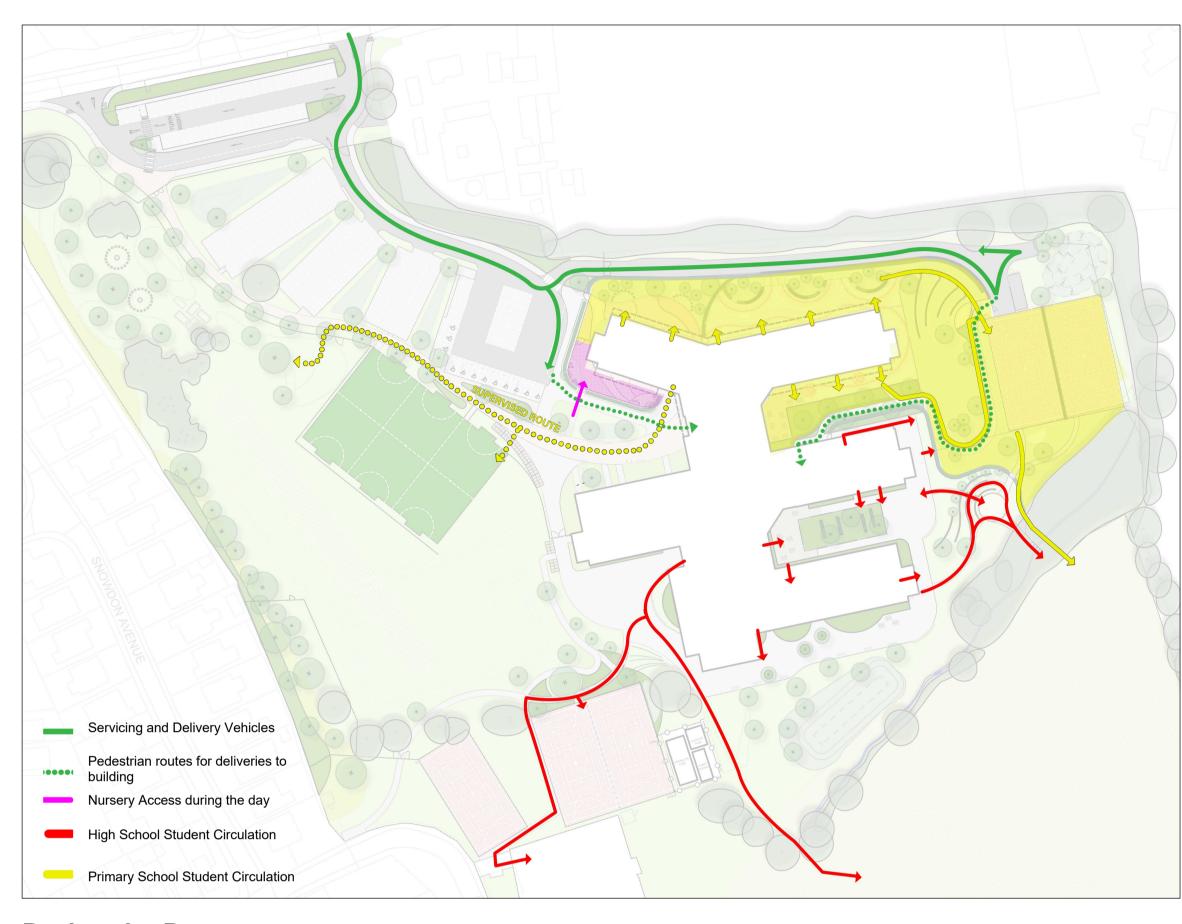


High School Students Circulation Primary and Nursery Student Circulation Shared Footpaths Vehicular Circulation •••• Staff Access from Car Park

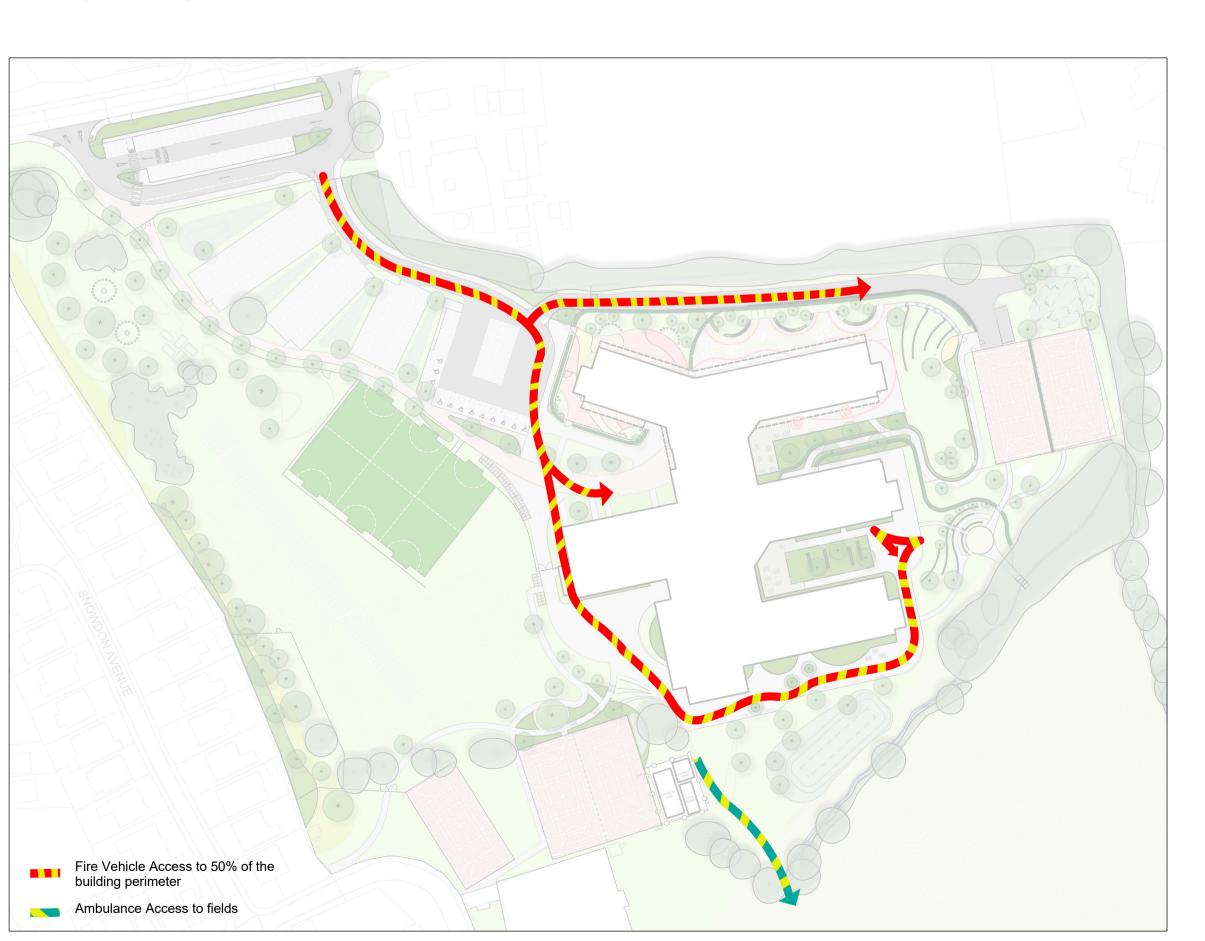
Arrival and Departure



Out of Hours Community and Visitors



During the Day



Emergency Access

Notes

1. Do not scale from this drawing

2. To be read in conjunction with Project Risk Register REF: XXX 3. To be read in conjunction with all other Landscape Architect"s

KEY

Pedestrian Circulation Pedestrian Delivery Route to Reception


Vehicular Circulation

Fire Tender Vehicle Access Servicing and Delivery Vehicles

Cycle Parking

Pupil Circulation

••••• Pedestrian Delivery Route to Kitchens



REVISIONS

A2 - FOR PLANNING

DATE REV DESCRIPTION OF REVISION



Ares Landscape Architects LTD Gatecrasher, 51 Eyre Lane Sheffield S1 4RB t: 0114 276 2000 e: hello@aresdesign.co.uk w: ares.eu.com

WEPCo

PROJECT TITLE :

Mynydd Isa Campus, Flintshire


DRAWING TITLE :

FL0101-ALA-00-XX-DR-L-00005 A2 C01

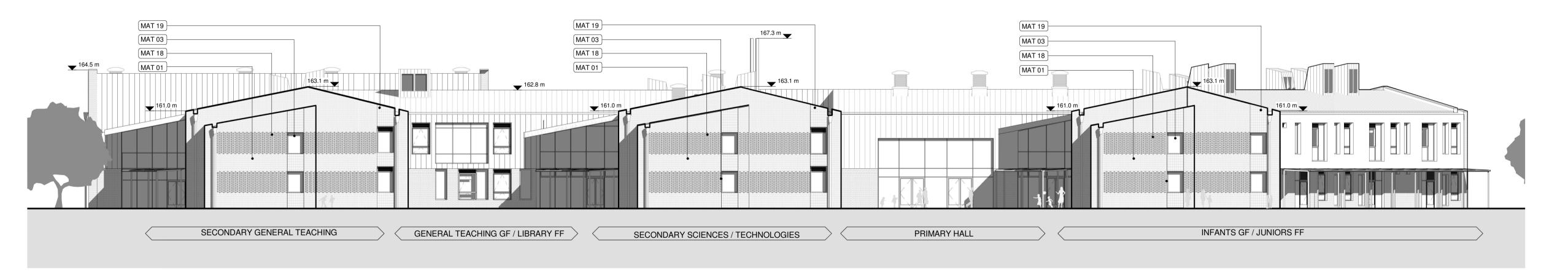
STATUS: REVISION:

01.03.2021





Planning - North Elevation - Complete School 3



Planning - East Elevation - Complete School

© COPYRIGHT

The copyright in this drawing is vested in Sheppard Robson and no license or assignment of any kind has been, or is, granted to any third party whether by provision of copies or originals or otherwise unless agreed in writing.

DO NOT SCALE FROM THIS DRAWING

The contractor shall check and verify all dimensions on site and report any discrepancies in writing to Sheppard Robson before proceeding work

FOR ELECTRONIC DATA ISSUE Electronic Data / drawings are issued as "read only" and should not be interrogated for measurement. All dimensions and levels should read, only

from those values stated in text on the drawing.

Material Key

Mat 01 - Facing Brickwork

Mat 02 - Standing Seam

Mat 03 - PPC aluminium window frame and glazing Mat 04 - PPC aluminium sliding window and glazing

Mat 05 – PPC aluminium framed door and glazing

Mat 06 – PPC aluminium solid door

Mat 07 – PPC aluminium louvred door

Mat 08 - PPC curtain walling and glazing Mat 09 – PPC aluminium louvres

Mat 11 – Glazed Spandrel

Mat 12 – Aluminium Spandrel

Mat 13 - Glazed canopy and steel frame

Mat 14 – Wind catcher with aluminium louvres

Mat 15 – Rooflight

Mat 16 - Glazed opening light

Mat 17 - Galvanised rainwater downpipe

Mat 18 – Stepped flemish bond brickwork

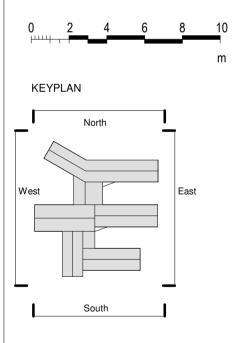
Mat 19 – Stacked bond brickwork

Mat 20 – Building Signage

Mat 21 – PV Panels

REV.	DATE	AMENDMENT
P01	19/07/21	Issued for Pre Application Consultati

C01 01/09/21 Issued for Planning



CLIENT

(Welsh Educational Partnership Company)



SHEPPARD ROBSON

27th Floor City Tower Piccadilly Plaza Manchester M1 4BT T: +44 (0)161 233 8900 E: enquiries@sheppardrobson.com

Mynydd Isa Campus

DATE ORIGINATOR CHECKED AUTHORISED As indicated 01/09/21 FG

Planning Elevations North & East

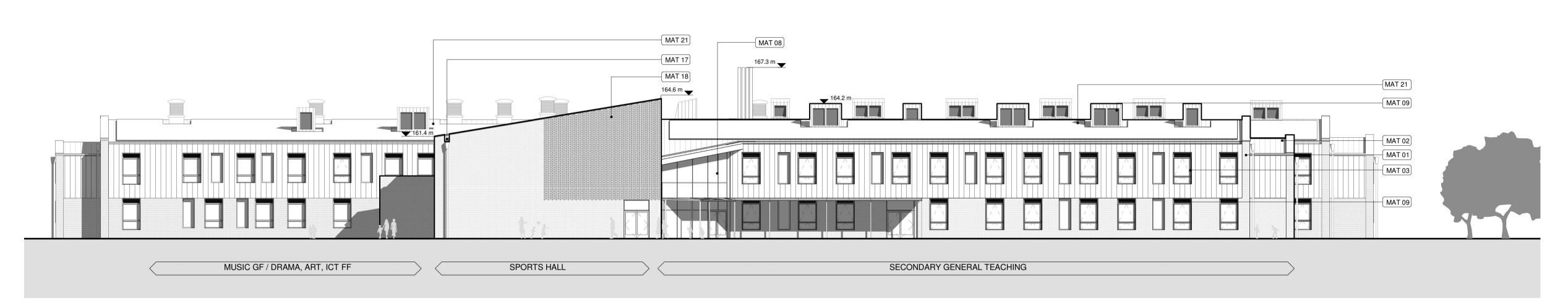
RIBA 3 / WG 02

STATUS PURPOSE FOR ISSUE A2 Issued for Planning

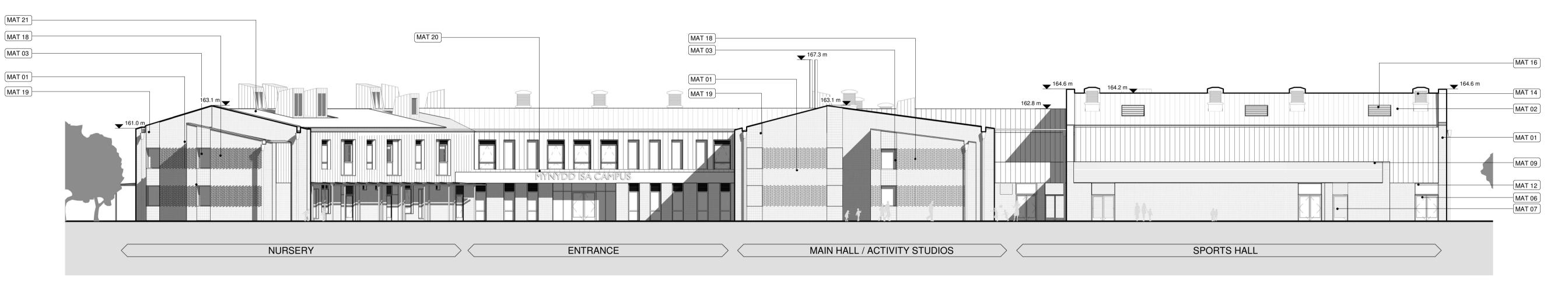
DRAWING NO.

FL0101 -SRA-XX-XX- DR - A - 02200 C01

SR NO.



Planning - South Elevation - Complete School



Planning - West Elevation - Complete School

The copyright in this drawing is vested in Sheppard Robson and no license or assignment of any kind has been, or is, granted to any third party whether by provision of copies or originals or otherwise unless agreed in writing.

DO NOT SCALE FROM THIS DRAWING The contractor shall check and verify all dimensions on site and report

any discrepancies in writing to Sheppard Robson before proceeding work

Electronic Data / drawings are issued as "read only" and should not be

interrogated for measurement. All dimensions and levels should read, only

Material Key

Mat 01 - Facing Brickwork

Mat 02 – Standing Seam

Mat 03 - PPC aluminium window frame and glazing

Mat 04 - PPC aluminium sliding window and glazing

Mat 05 – PPC aluminium framed door and glazing

Mat 06 – PPC aluminium solid door

from those values stated in text on the drawing.

Mat 07 – PPC aluminium louvred door

Mat 08 - PPC curtain walling and glazing

Mat 09 – PPC aluminium louvres Mat 11 – Glazed Spandrel

Mat 12 – Aluminium Spandrel

Mat 13 - Glazed canopy and steel frame

Mat 14 – Wind catcher with aluminium louvres

Mat 15 - Rooflight

Mat 16 – Glazed opening light

Mat 17 – Galvanised rainwater downpipe

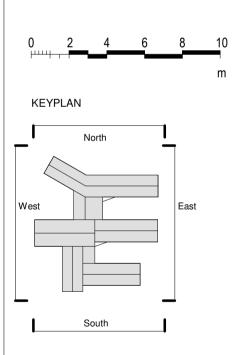
Mat 18 – Stepped flemish bond brickwork

Mat 19 – Stacked bond brickwork

Mat 20 – Building Signage

Mat 21 – PV Panels

AMENDMENT 19/07/21 Issued for Pre Application Consultation C01 01/09/21 Issued for Planning



CLIENT

(Welsh Educational Partnership Company)



SHEPPARD ROBSON

27th Floor City Tower Piccadilly Plaza Manchester M1 4BT T: +44 (0)161 233 8900 E: enquiries@sheppardrobson.com

Mynydd Isa Campus

DATE ORIGINATOR CHECKED AUTHORISED As indicated 01/09/21 FG

Planning Elevations South & West

RIBA 3 / WG 02

STATUS PURPOSE FOR ISSUE A2 Issued for Planning

SR NO.

DRAWING NO.

FL0101 -SRA-XX-XX-DR-A-02201 C01



© COPYRIGHT

The copyright in this drawing is vested in Sheppard Robson and no license or assignment of any kind has been, or is, granted to any third party whether by provision of copies or originals or otherwise unless agreed in writing.

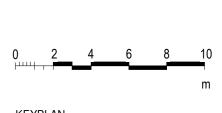
DO NOT SCALE FROM THIS DRAWING

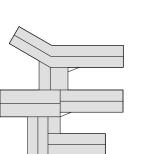
The contractor shall check and verify all dimensions on site and report any discrepancies in writing to Sheppard Robson before proceeding work

FOR ELECTRONIC DATA ISSUE

Electronic Data / drawings are issued as "read only" and should not be interrogated for measurement. All dimensions and levels should read, only from those values stated in text on the drawing.

P01 19/07/21 Issued for Pre Application Consultation
C01 01/09/21 Issued for Planning





WEDCo

WEPCo
(Welsh Educational Partnership Company)



SHEPPARD ROBSON

27th Floor City Tower Piccadilly Plaza Manchester M1 4BT T: +44 (0)161 233 8900 E: enquiries@sheppardrobson.com

PROJECT
Mynydd Isa Campus

SCALE@A0 DATE ORIGINATOR CHECKED AUTHORISED

1:200 19/07/21 EF SD JJ

First Floor Plan

STATUS PURPOSE FOR ISSUE

A2 Issued for Planning

DRAWING NO.

DRAWING NO. REV.

FL0101 - SRA- ZZ- 01- DR - A - 02101 C01